
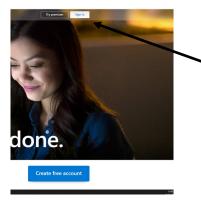
## How to use email at home





3. On the Microsoft Outlook page click on Sign In

 4. Type in your email address then click Next
 ■ Microsoft

 Eg. First.surname@girlingtonprimary.co.uk
 Email, phone, or Skype

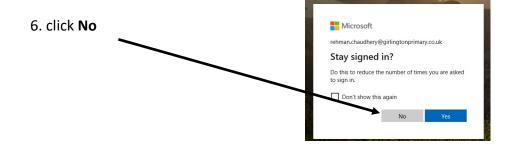
 Remember to leave no spaces
 No account? Create onel

 Sign in in the security key ()
 Sign in email, phone, or Skype

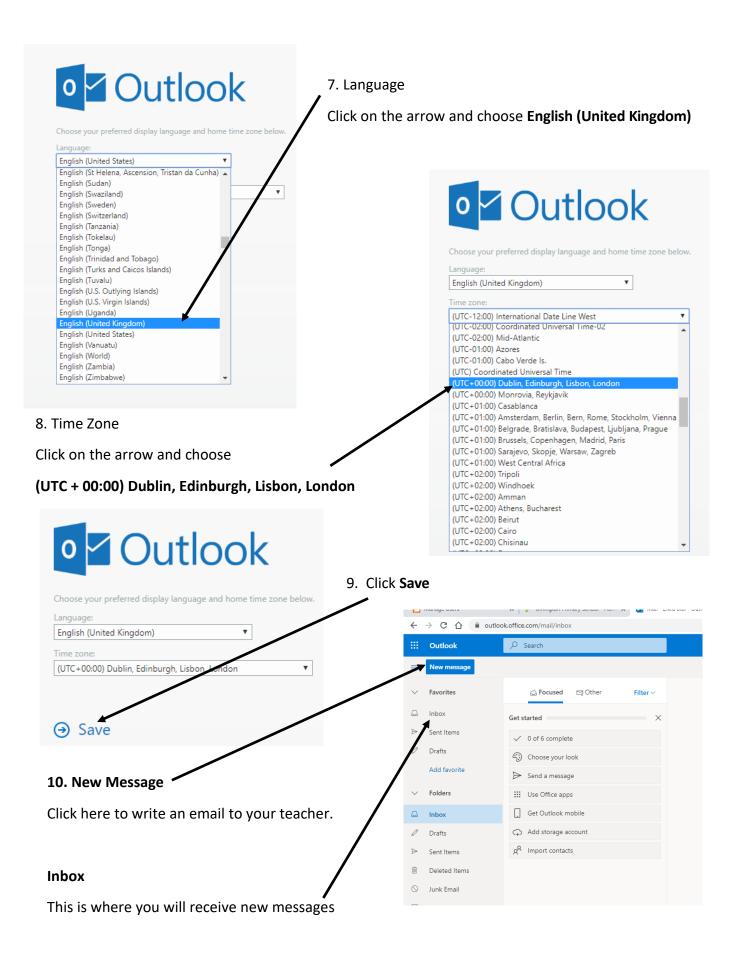


## 5. Now type in your password then click Sign In

If you can't sign in check your spelling.



Outlook



## This is how we stay safe when we use computers:

I understand that I am responsible for my own actions.

- I will use my knowledge of internet safety to guide me whenever and wherever I am online.
- I will only use the network, Internet and e-mail when a teacher has given permission.
  - I will only access the network with the login and password I have been given and I will keep my password secret.
- I will not access other people's files without their permission.
- I understand that the school will check my computer files and monitor the internet sites I visit.
- I will respect copyright and not copy anyone's work and call it my own.
- I will not bring in software from outside school and try to use it on the school computers.
- I will only e-mail people I know, or a teacher has approved.
- I will be polite and responsible when sending e-mail and will not forward any chain letters.
- I will not give any personal details to anyone on the Internet or in any e-mail or arrange to meet anyone out of school.
- I will report any unpleasant material to a teacher immediately because this will help protect other pupils and myself.
- I will discuss internet safety issues with my parents or carers and uphold any rules for safe internet use in my home.
- I know that if I break the rules I might not be allowed to use a computer.

I will only email my teacher and not anyone else.

## Always remember to sign out.